

(महाराष्ट्र शासन अधिसूचना कमांक २००७/(३२२/०७) विजि – ४ महाराण्ट विद्यापांड अश्वेनियम १९९४ (१९९४ चा महा.३५) च्या कलम ३ च्या पोटकलम (२) अन्वये दिनांक २७ सप्टेंबर, २०११ रोजी स्थापित व महाराष्ट्र शर्दर्जनित विद्यापीठ अश्विनियम, २०१६ (सन २०१७ चा महाराष्ट्र विद्यापीठ अधिनियम कमांक ६) व्दारा संचालित राज्य विद्यापीठ)

(परीक्षा व मुल्यमापन मंडळ)

एम.आय.डि.सी. रोड, कॉम्पलेक्स, गडचिरोली — ४४२६०५ E-mail: director.boee@unigug.ac.in

जा.क्र/गोंबीग/पवमुमं/ २०२३

दिनांक: २९/०३/२०२३

प्रति,

मा. प्राचार्य, विद्यापीठाशी संलग्नित सर्व महाविद्यालये, गोंडवाना विद्यापीठ, गडचिरोली

मा. विभागप्रमुख, विद्यापीठाचे पदव्युत्तर शैक्षणिक विभाग, गोंडवाना विद्यापीठ, गडचिरोली

विषय:-Academic Bank of Credits (ABC) Id विद्यार्थ्यांच्या PRN NO सोबत जोडण्याबाबत.. महोदय,

उपरोक्त विषयान्वये आपणांस कळविण्यात येते की, Academic Bank of Credits (ABC) Id तयार करण्याची प्रक्रिया सुरू असुन काही महाविद्यालयांनी विद्यार्थ्यांचे ABC Id तयार केलेले असुन अजुन काही महाविद्यालयांच्या ABC Id तयार करावयाचे काम प्रलंबित आहे.

विद्यापीठाला विद्यार्थ्यांचा संपुर्ण डाटा हा <u>https://www.abc.gov.in/</u> या संकेतस्थळावर उपलब्ध करून द्यावयाचा आहे त्याकरीता विद्यार्थ्यांचे ABC Id हे PRN Number सोबत जोडणे अनिवार्य आहे. ABC Id हे PRN Number सोबत जोडण्याकरीता महाविद्यालयाच्या MKCL Digital Platform Login वर सुविधा उपलब्ध करून देण्यात आलेली असुन त्याबाबतची प्रक्रिया पत्राशी संलग्नित PPT मध्ये दिलेली आहे.

करीता विद्यार्थ्यांचे ABC Id हे PRN Number सोबत जोडुन तसा अहवाल या कार्यालयास सादर करण्यात यावा.

29.3.2023

परिक्षा व मुल्यमापन मंडळ गोंडवाना विद्यापीठ, गडचिरोली

प्रतिलिपी माहीतीस:--

१) मा. कुलगुरू महोदयांचे स्विय सहाय्यक, गोंडवाना विद्यापीठ, गडचिरोली

२) मा. प्र. कुलगुरू महोदयांचे कार्यालय, गोंडवाना विद्यापीठ, गडचिरोली



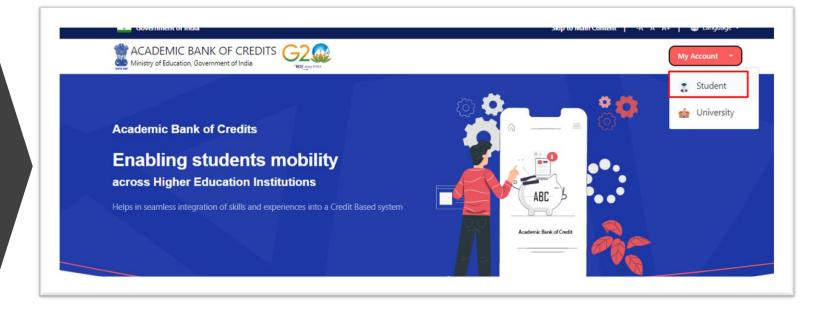


How to Create ABC ID of Student Fill in Student Profile from College Login



Steps for Student how to create ABC ID`

Click on My Account-> Student Link



To Create new account, click on Sign Up

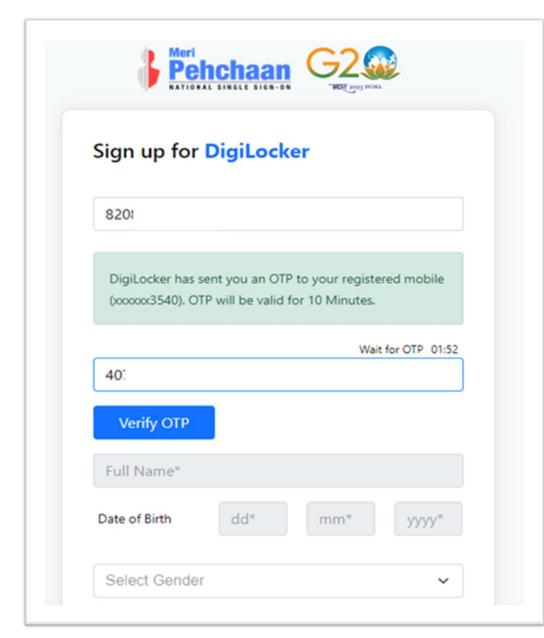
NATIONAL S		
Sign In to you	r account vi	a <mark>DigiLock</mark> er
Username	Mobile	Others
Username*		
PIN*		
I consent to Me	F eriPehchaan term	orgot security PIN
	Sign In	
New user	? Sign up for Meri F	Pehchaan
	OR Continue with	
ई-प्रमाण e-Pramaa	हजन%	richay

Enter Your Mobile number linked with Aadhar and Click on Generate OTP Button

Sign up for	DigiLocker		
Mobile Numbe	21*		
hone number sho	uld be 10 digit num	ber.	
Generate OTP			
Full Name*			
Date of Birth	dd*	mm*	УУУУУ*
Select Gender			~
Create Userna	me*		
PIN*			
Confirm PIN*			
I consent to	MeriPehchaan te	erms of use	2.
	Verify		
Sign in to	an existing MeriPel	hchaan acco	ount

I Debelson (- / Kill

Enter OTP Received on Mobile and Click on Verify Button



Enter Your Name, Date of Birth and 6 Digit Pin and click on verify

Sign up for DigiLocker 82 \checkmark S Date of Birth 07 Female \sim SU I consent to MeriPehchaan terms of use. Verify Sign in to an existing MeriPehchaan account

Your Account is created, Enter your Aadhar Number and Click on Continue Button





Thank You for Signing up for DigiLocker MeriPehchaan Service. You may use your credentials for accessing all MeriPehchaan Services.

Verify your account with Aadhaar

Aadhaar Number*

DigiLocker uses Aadhaar to do further authentication of the user.

Continue

Skip now

Enter OTP Received on Mobile and Click on Submit Button



Verify OTP

.

AADHAAR has sent a OTP to your mobile ending in

******* (valid for 10 mins).

2

Wait for OTP 01:51

Submit

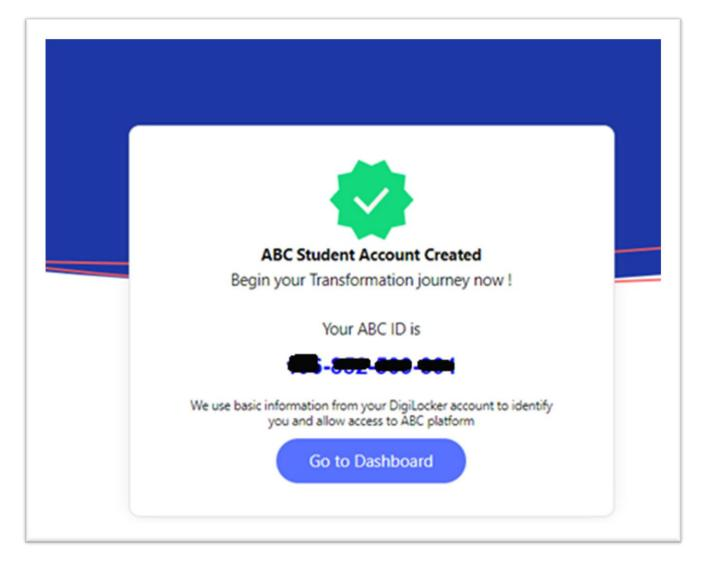
Select your University from Drop down list

Ministry of Education, Government of India	
	I am a student at O University O Skill Institution O Others (Tick your Institution type)
	University/Skill Institution name (Select your institution name from the list) Submit

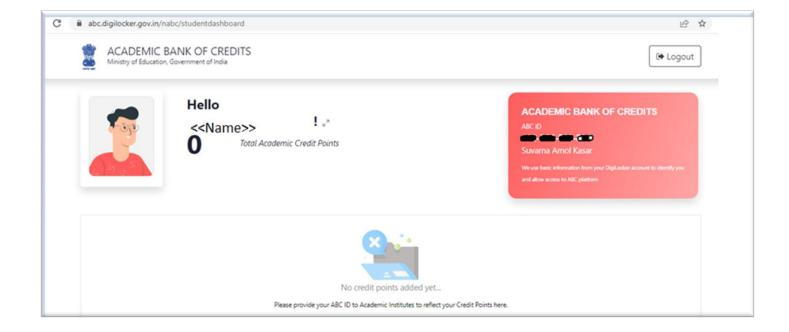
After Selecting University Click on Submit button

I am a student at O Skill Institution O Others (Tick your Institution type)
Uni (Select your institution name from the list) Submit

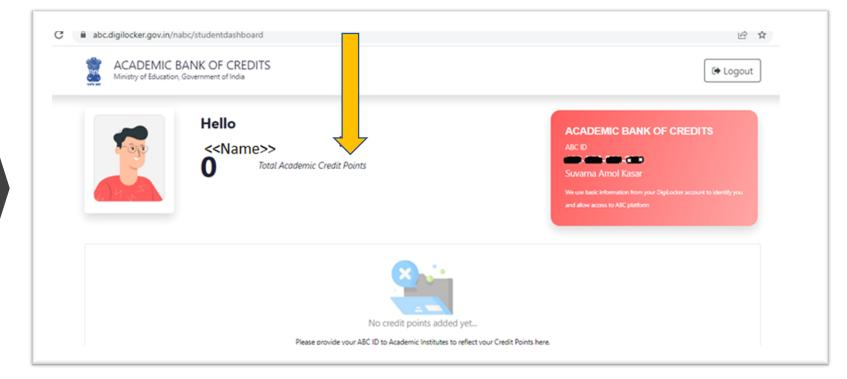
Your ABC Id is created, note down your ABC ID for reference and Click on Go to Dashboard



Your ABC account



Click on Arrow displayed to Print



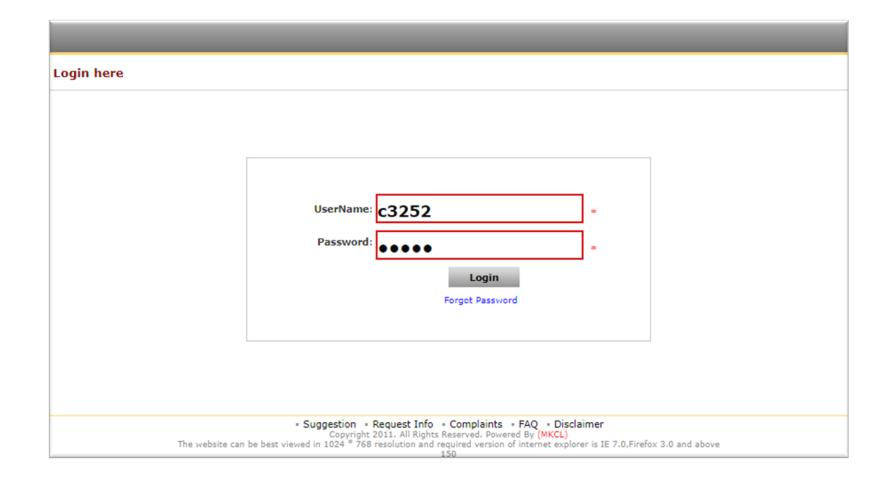
Take Print of this Screen and Submit to your college with your PRN Number

← My Profile		
Name	Suv	ACADEMIC BANK OF CREDITS
Date of Birth	07/1	ABC ID 196-852-509-391 Suv
Gender	Ferr	We use basic information from your DigRocker account to identify you and allow access to ABC platform.
ABC ID	196	



Process for colleges to Add Student ABC ID from College Login

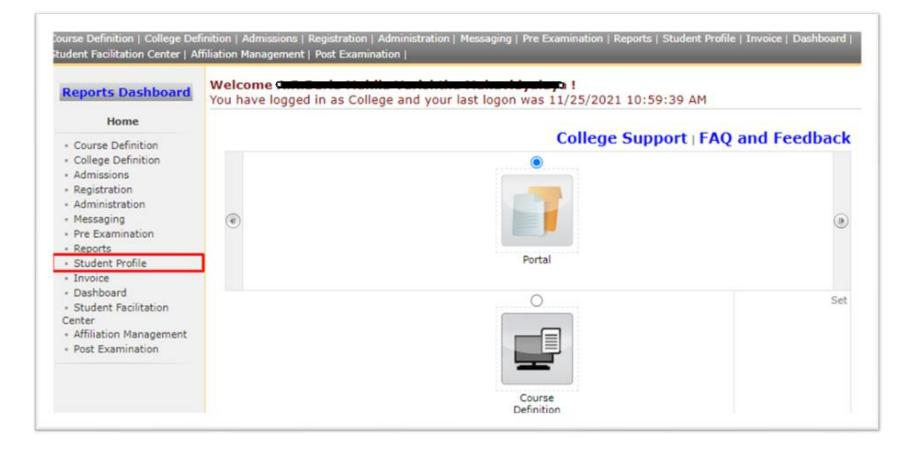
College Login



Guidelines to Add ABC ID

- Enter correct ABC ID
- ABC ID Should be in 12 Digit
- Do not enter Alphabet Letter i.e. A to Z
- Please Enter correct PRN number of respective student and Add ABC ID
- Please verify student details then add the ABC ID of respective student

Click on Student Profile Link in college Login



Click on Add Student ABC ID Menu



Enter PRN and click on Search Button

Correction Requests | Update Student Contact Details | Update Lateral Entry Student Details | Audit Trail | Search Student (Advanced Search) 2006 DU PRN Old PRN Eligibilty Form No Application/Admission Form Number: Search

Verify the Student Details and Enter 12 Digit ABC ID in Text Box and click on save button

Photo	Student Name : Cherne Annual Cherne
Not Available	PRN No./AdmissionFormNo: 20060
	Date of Birth : 27/02/1988
	Gender : Male
	Contact :

After Click on Save Button

	Student Name : I			
Phot Not Availa	PRN No./Admission	FormNo : 200603	•	
	Date of Birth : 27/02	/1988		
	Gender : Male			
	Contact :			
	ABC ID	579-11		

Student A	cademic Ba	nk of Credit ID
		Student Name : Student Na
	Not Available	PRN No./AdmissionFormNo: 20060
		Date of Birth : 27/02/1988
		Gender : Male
		Contact :
		ABC ID

- What happen if college is trying to add ABC ID whose ABC ID is already present/added in system?
- In such cases ABC ID Update facility will be enabled for college on ABC ID Add page to add/update ABC ID again and that log will be maintained

Photo	Student Name :
Not	PRN No./AdmissionFormNo : 200603
	Date of Birth : 27/02/1988
	Gender : Male
	Contact :

Student Academic Bank of Credit ID

- What happen if college is tried to enter duplicate ABC ID for another student?
- In such cases college will get message on screen "ABC ID is already Used by <<PRN No>> <<Student Name>> <<College Code>>



Thank You